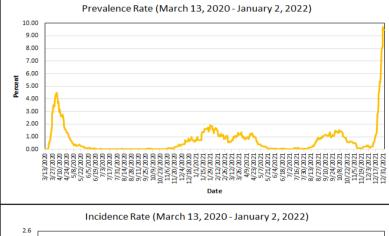
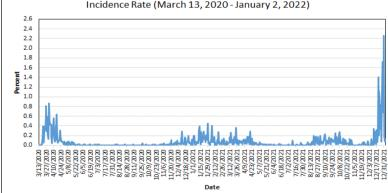
Correctional Health Services (CHS) COVID-19 Data Snapshot

Data as of: 1/2/2022

Patients

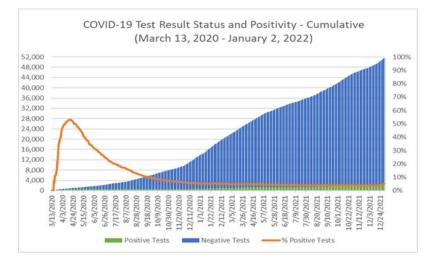
Total number of tests completed among patients ever in custody since March 13, 2020 (cumulative):	51587
Total number of positive tests completed among patients ever in custody since March 13, 2020 (cumulative; subset of number above):	2553
Total number of current patients ever confirmed positive while in custody:	1111
Total number of current patients ever confirmed positive while in custody with active infection:	502
Incidence rate (current patients newly confirmed positive while in custody / census):	0.08%
Prevalence rate (current patients ever confirmed positive while in custody with active infection / census:	9.47%
Test positivity (total positive / positive + negative tests), 7-day average:	36.99%
Cumulative CHS-administered COVID-19 vaccinations (from 1/7/2021) Total number of patients ever in custody who received a vaccination dose:	4501
Vaccination Status (CHS- or externally-administered)	
Percent of patients currently in custody who have received first vaccination dose:	45.0%
Percent of patients currently in custody who have completed vaccination:	38.5%





CHS reports additional data to the New York City Council in accordance with Local Law 59 (LL59). The LL59 reports are available on the CHS website under Publications Reports.

HEALTH+ HOSPITALS Correctional Health Services



Note: 'Completed' indicates positive or negative test result.

<u>Staff</u> Total number of CHS staff newly testing positive by self-report:

CHS reports additional data to the New York City Council in accordance with Local Law 59 (LL59). The LL59 reports are available on the CHS website under Publications Reports.

2